

1718 W. Fullerton Chicago, IL 60614 Ph: 773.770.1195 • Fax: 773.935.5613 www.PureEdgeLighting.com • info@PureEdgeLighting.com © 2016 PureEdge Lighting. All Rights Reserved.

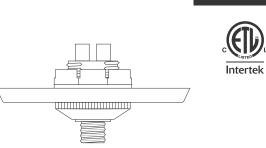
#### Installation Instructions for 2" Round & Square Fast Jack LED Power FJP-2RD-LED-**Canopies with 2" Plaster Ring** FJP-2SQ-LED-

#### **IMPORTANT INFORMATION**

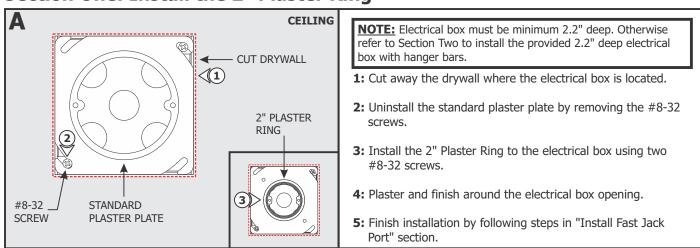
- This instruction shows a typical installation.
- This product is ETL listed for indoor dry locations.
- This product mounts to a standard electrical box, minimum 2.2" deep, using the 2" plaster ring provided.
- Minimum electric box volume must be 6 cubic inches (98 cubic centimeters).
- This product is for use only with LED fixture.
- For dimming information visit www.PureEdgeLighting.com

## SAVE THESE INSTRUCTIONS!

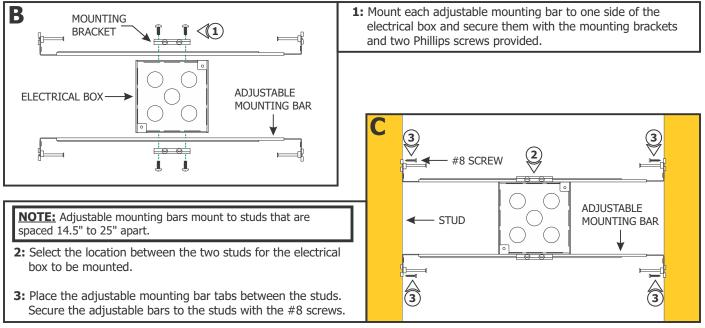
## Section One: Install the 2" Plaster Ring

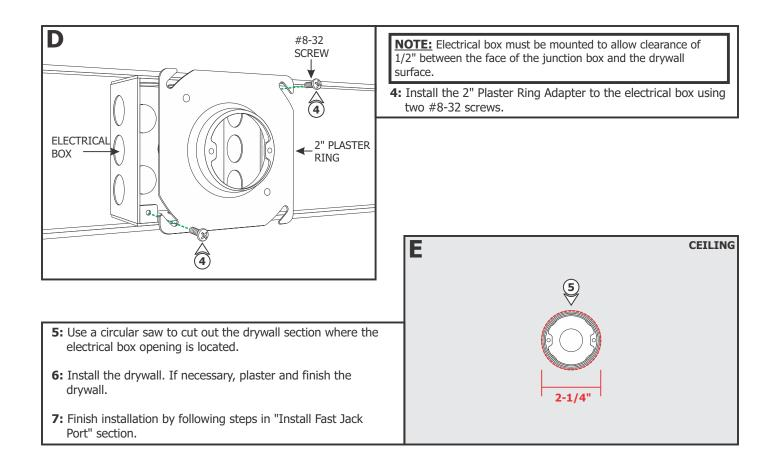






# Section Two: Install the 2.2" Deep Electrical Box with 2" Plaster Ring





### Section Three: Install the Fast Jack Port

